



ENDO DRS8 Digital Radiography System

https://endo.id

ENDO DRS8

Digital Radiography System

Precision and Confidence

ENDO DRS8 makes continuous innovations on critical details that deliver excellent mobility, smooth workflow, and premium digital images. ENDO DRS8 can effortlessly travel to every point of care from radiology to orthopedics, imaging center, ER, ICU, NICU, etc.





Unimpeded Movement

Easy passthrough

The collapsible column can move down for broad visibility while on the go. The clear view offers enhanced maneuverability when passing through challenging spaces.



Motor-assisted movement

ENDO DRS8, equipped with dual motors, can be driven with one hand and be easily controlled when turning or climbing up.



Easy passthrough

With an anti-collision sensor located in the front base, ENDO DRS8 will stop once encountering an obstacle, fully guaranteeing the safety of personnel and equipment.

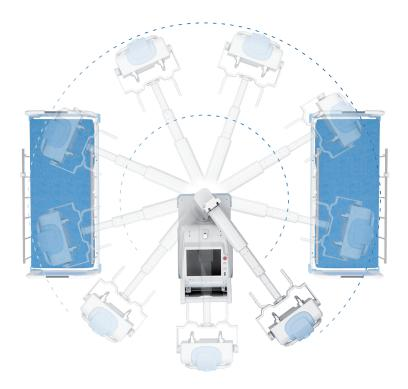




Agile Manipulation

Free rotation, fast positioning

The tube head and three-section telescopic arm, with a wide range of rotation, reach easily over patient beds to cover all anatomical structures of the human body.





19-inch touch screen

A large field of view allows for handier operation and sharper image details.



Manual or motorized drive

Switch two modes freely for flexible movement.



Ultra-high SID Fully meets various clinical needs in positioning.



Unlock in one button

Just press one button to release all electromagnetic locks on the movement of the column, arm, and X-ray tube.

Excellent Imaging

Ultra HD Detector

- Experience superb imaging quality at a low dose with a detector of high resolution, high DQE, and high sensitivity.
- 17"x17" size is available for larger examination areas and helps panoramic stitching imaging.
- Csl technology improves electrical signaling efficiency and acquires outstanding images.



High-resolution



Wireless connection



High DQE

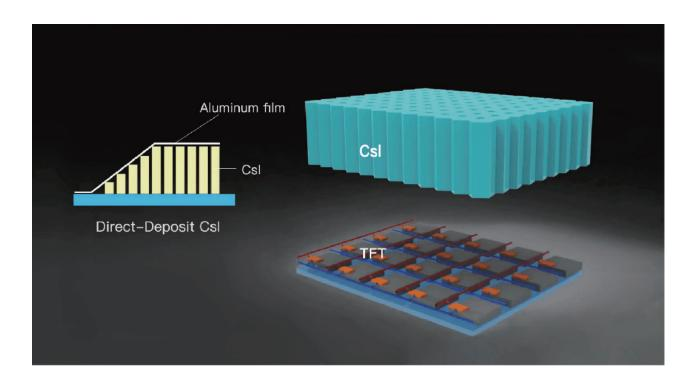


Lightweight





Multiple options



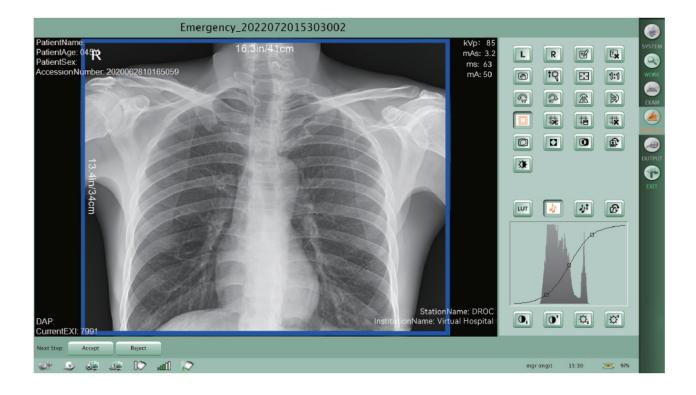




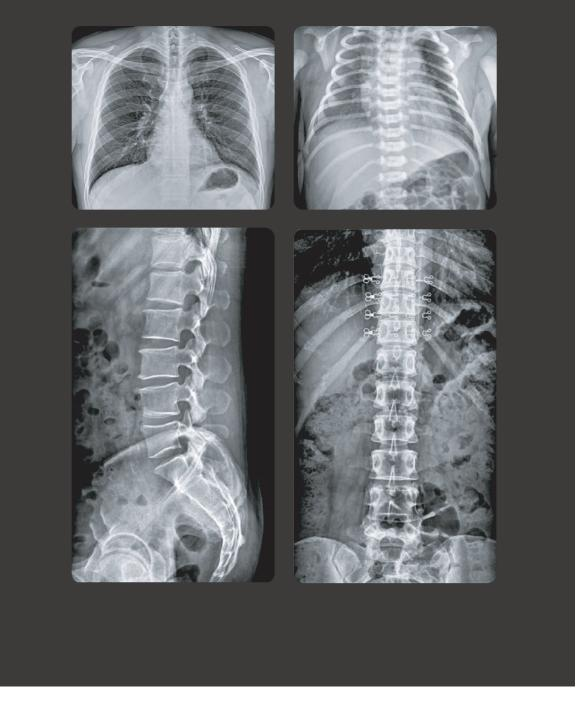
Intelligent Workstation

To further enhance imaging quality and increase detail visualization, ENDO DRS8 employs intelligent image post-processing technology, enabling the detectability of lesion details with exceptional contrast for physicians' diagnosis confidence.





Clinical images





😢 Jalan Raya Menganti 14 Kedurus, Surabaya 60223 Jawa Timur, Indonesia





62-31-7673737



🛞 0800 . 177 . ENDO (3636)



🖸 info@endo.id

